

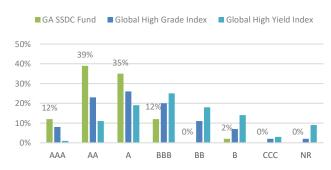
#### **INVESTMENT OBJECTIVE**

# **PROFESSIONAL INVESTORS ONLY**

Green Ash Short Duration Credit Fund is an open-ended fund incorporated in Luxembourg. The Fund is actively managed and benchmark free. The Fund's objective is to invest in investment grade and high yield bonds that demonstrate 'best in class' environmental, social, and governance (ESG) criteria. Holdings have a maximum maturity and duration of 5 and 2.5 years respectively, and the portfolio has a minimum average credit rating of BBB-.

KEY INFORMATION ESG RATING DISTRIBUTION<sup>1</sup> AVERAGE ESG RATING

Fund Name	Green Ash Short Duration Credit Fund - a Subfund of Woodman SICAV
Investment Team	Miles Cohen, Nicholas Freeman, James Sanders, Patrick Durcan
Fund Launch Date	12 <sup>th</sup> June 2020
Fund Type	UCITS
Fund Domicile	Luxembourg
Liquidity	Daily
Management Fee	I: 0.45% / R: 0.80% p.a.
Fund Size	\$18MM
Share Classes	USD, EUR, GBP (Acc.)
USD I USD R EUR I (hedged) EUR R (hedged) CHF I (hedged) CHF R (hedged) GBP I (hedged) GBP R (hedged)	LU2122350676 LU2122350163 LU2122350759 LU2122350247 LU2122350833 LU2122350320 LU2122350916 LU2122350593
Min Investment	I: 100,000 /R: 10,000
Investment Manager	Green Ash Partners LLP





# **SUMMARY**

- The fund fell -1.19% in August (EUR hedged share class -1.45%). At portfolio level, the Communications, Basic Materials and Energy sector allocations held up well, while Technology, Industrial and Consumer sectors were weak
- Duration was the main driver of returns, with the 3-5Yr bucket accounting for 65% of the negative attribution for the month, despite only being a 27% weight in the fund
- Looking ahead, many of the uncertainties that have dominated the year remain.
   Against this backdrop, we see merit in the fund's high quality Baa3/BBB- portfolio of
   credit issuers, given the yield on offer is now 5.90% in USD, 3.57% in EUR and 3.05%
   in CHF (4x the yield on offer in August 2021)

# GREEN ASH SHORT DURATION CREDIT FUND PERFORMANCE<sup>2</sup>

Fund Performance	2020	2021	Jan	Feb	Mar	Apr	May	Jun	Jul	Aug	2022 YTD
Green Ash Short Duration Credit Fund (USD I)	+2.41%	+0.23%	-1.03%	-0.67%	-0.79%	-1.40%	+0.12%	-2.37%	+2.03%	-1.19%	-5.23%

OVERALL PORTFOL	TOP TEN POSITI	ONS	GREEN ASH SHORT DURATION CREDIT FUND (USD I)						
Fund Currency	USD	Natwest Group	3.9%	4.00%					
Duration	2.1	FirstGroup	3.8%	3.00%					
Maturity in Years	2.4	Lloyds Bank	3.0%	2.00%					
Average Z Spread	201	HP Enterprise	2.8%						
Coupon Rate	4.2%	Societe Generale	2.8%	1.00%					
Yield to Worst	5.3%	Adevinta ASA	2.6%	0.00%					
Avg. Credit Rating	Baa3/BBB-	Hanesbrands	2.6%	-1.00%					
No. of Positions	52	Standard Chartered	2.5%	-2.00%					
		Tesco	2.5%	( )					
		Land Securities	2.5%	-3.00%					
				-4.00%					
				Inuso 26650 Decro Marsz Inusz 26657 Decrs Marsz Inusz					

<sup>&</sup>lt;sup>1</sup> ESG ratings are derived from MSCI ESG rating methodology. Scores are weighted 25% to Environmental, 44% to Social, and 31% to Governance

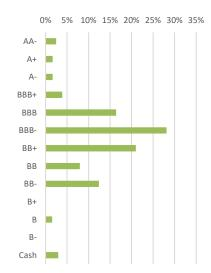
 $<sup>^2 \,</sup> Performance \, shown \, for \, \text{USD I} \, share \, class \, (\text{ISIN: LU2122350676}). \, All \, other \, share \, class \, performance \, listed \, on \, page \, 3$ 



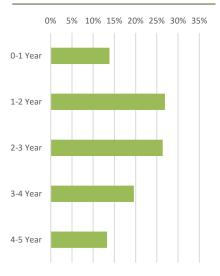
# WEIGHT BY CREDIT RATING

# **REGIONAL EXPOSURE**

#### SECTOR WEIGHTINGS

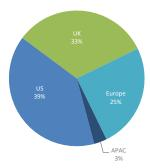


# **WEIGHT BY MATURITY**



# SERVICE PROVIDERS

Auditor	PricewaterhouseCoopers (PwC)
Custodian	Credit Suisse (Lux)
Administrator	Credit Suisse Fund Services (Lux)
Paying Agent	Credit Suisse AG
Legal Representative	Credit Suisse AG
Management Company	MultiConcept Fund Management S.A (Luxembourg)

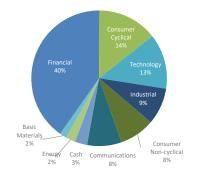


#### **FUND UPDATE AND OUTLOOK**

The fund fell -1.19% in August (EUR hedged share class -1.45%). At portfolio level, the Communications, Basic Materials and Energy sector allocations held up well, while Technology, Industrial and Consumer sectors were weak. Duration was the main driver of returns, with the 3-5Yr bucket accounting for 65% of the negative attribution for the month, despite only being a 27% weight in the fund. Heathrow was the best performing bond, rising +5.85% in August and more than offsetting a very weak July. While passenger caps have remained in place, major disruptions seem to be abating at the airport. Looking from an ESG perspective, there were no ratings changes in August, and the fund retained its AAA rating from MSCI.

August started on a broadly positive note, bolstered by a solid Q2 earnings season, however risk markets faltered towards the end of the month in response to an unambiguously hawkish tone from Jay Powell in his address at Jackson Hole.

This resulted in some dramatic moves in the government bond markets, with 10Yr, 5Yr and 2Yr Treasuries in the US rising +54bps, +67bps and +61bps respectively. The moves in the UK and Europe were even larger – 10Yr Gilts +94bps, 5Yr +117bps and 2Yr +131bps and 10Yr Bunds +72bps, 5Yr +86bps and 2Yr +92bps). Global USD investment grade fell -3.05%, driven entirely by the move in duration as spreads close to unchanged at 160bps. US high yield fell -2.30% (spreads +17bps to 482). European high yield fell -



1.21% (spreads -26bps to 552) and UK high yield fell -1.02% (spreads -44bps to 635).

We have spent most of the year highlighting the very quiet primary markets in high yield, with very little in the way of issuance following 2 years of record refinancings in 2020-21. As a consequence, the US HY market has contracted -8% YTD to \$1.40TN; it has been a little less pronounced in Europe, where the HY market size has declined -2% to €429BN. This technical has helped support the asset class, even as we have seen net outflows over the course of the year, and helps explain the reduced volatility in credit spreads in relative to equity markets.

Looking ahead, many of the uncertainties that have dominated the year remain. Geopolitical tensions continue to distort energy markets, and Europe faces an extremely challenging few months as winter approaches. Meanwhile, central banks are hiking aggressively into a deteriorating growth environment, as the fight against inflation side-lines all other ambitions.

Against this backdrop, we see merit in the fund's high quality Baa3/BBB- portfolio of credit issuers, given the yield on offer is now 5.90% in USD, 3.57% in EUR and 3.05% in CHF (4x the yield on offer in August 2021).





# GREEN ASH SHORT DURATION CREDIT FUND PERFORMANCE BY SHARE CLASS

ISIN	Share Class	Jan-22	Feb-22	Mar-22	Apr-22	May-22	Jun-22	Jul-22	Aug-22	YTD	ITD
LU2122350676	Green Ash Short Duration Credit Fund (USD I)	-1.03%	-0.67%	-0.79%	-1.40%	0.12%	-2.37%	2.03%	-1.19%	-5.23%	-2.72%
LU2122350163	Green Ash Short Duration Credit Fund (USD R)	-1.07%	-0.69%	-0.83%	-1.44%	0.09%	-2.40%	2.00%	-1.21%	-5.47%	-3.55%
LU2122350759	Green Ash Short Duration Credit Fund (EUR I)	-1.10%	-0.67%	-0.95%	-1.49%	-0.08%	-2.52%	1.81%	-1.45%	-6.31%	-5.20%
LU2122350247	Green Ash Short Duration Credit Fund (EUR R)	-1.13%	-0.71%	-0.96%	-1.54%	-0.08%	-2.55%	1.77%	-1.48%	-6.55%	-6.03%
LU2122350833	Green Ash Short Duration Credit Fund (CHF I)	-1.13%	-0.69%	-0.97%	-1.53%	-0.07%	-2.53%	1.83%	-1.46%	-6.43%	-5.68%
LU2122350320	Green Ash Short Duration Credit Fund (CHF R)	-1.16%	-0.73%	-1.01%	-1.56%	-0.10%	-2.57%	1.80%	-1.50%	-6.68%	-6.48%

# LEGAL DISCLOSURES

#### FOR EU INVESTORS

The information contained in this document is issued by Green Ash Partners LLP (hereinafter "Green Ash"), at 11 Albemarle Street, Mayfair, London, W1S 4HH who is authorised and regulated by the Financial Conduct Authority: Firm Reference Number (FRN) – 500315. This disclaimer is not intended to exclude or restrict any liability under the rules of the Financial Conduct Authority ("the FCA Rules") or FSMA.

This presentation reflects the opinion of Green Ash as of the date of issue. This document is not intended for distribution, publication, or use in any jurisdiction where such distribution, publication, or use would be unlawful, nor is it directed to any person or entity to which it would be unlawful to direct such a document. This presentation is for information purposes only and does not constitute an offer or a recommendation to purchase or sell any security. It does not constitute investment research or a research recommendation and is not intended for distribution to the public or a large number of persons. The opinions herein do not take into account individual clients' circumstances, objectives, or needs. Before entering into any transaction, each client is urged to consider the suitability of the transaction to his particular circumstances and to independently review, with professional advisors as necessary, the specific risks incurred, in particular at the financial, regulatory, and tax levels.

All examples of financial strategies/investments set out in this document are for illustrative purposes only and do not represent future performance. The information and analysis contained herein have been based on sources believed to be reliable. However, Green Ash does not guarantee their timeliness, accuracy, or completeness, nor does it accept any liability for any loss or damage resulting from their use. All information and opinions as well as the prices indicated are subject to change without notice. Past performance is no guarantee of current or future returns and you may consequently get back less than he invested. From time to time the partners of Green Ash Partners LLP may enter into personal transactions in the securities and strategies discussed in this presentation. The firm has a personal account dealing policy that manages such conflicts and ensures the fair treatment of its clients.

This document may not be reproduced (in whole or in part), transmitted, modified, or used for any public or commercial purpose without the prior written permission of Green Ash.

# FOR SWISS INVESTORS

This document is issued by Green Ash Partners LLP. This document is exclusively intended for qualified investors within the meaning of article 10 paragraph 3, 3bis, 3ter and 4 of the Swiss Collective Investment Schemes Act ("CISA"). The information and data presented in this document are not to be considered as an offer or solicitation to buy, sell or subscribe to any securities or financial instruments. Information, opinions and estimates expressed in this document reflect a judgment at its original date of publication and are subject to change without notice. Green Ash Partners LLP has not taken any steps to ensure that the securities referred to in this document are suitable for any particular investor and this document is not to be relied upon in substitution for the exercise of independent judgment. Tax treatment depends on the individual circumstances of each investor and may be subject to change in the future. You should obtain specific professional advice before making any investment decision. The value and income of any of the securities or financial instruments mentioned in this document can fall as well as rise and, as a consequence, investors may receive back less than originally invested. Risk factors are not intended to be reproduced in full in this document. Past performance is no guarantee nor a reliable indicator of future results. This material is not intended to be a substitute to the full, legal documentation and to any information which investors must obtain from their financial intermediaries acting in relation to their investment in the funds mentioned in this document. Please note that none of the management company, the registrar and transfer agent, the central administration or the custodian of the relevant fund has independently verified any information contained herein and no party makes any representation or warranty as to the accuracy, completeness, or reliability of such information. Further information about Woodman SICAV - Green Ash Global High Yield Fund, its prospectus, its KIIDs and its latest annual and semi-annual report may be obtained free of charge, in English language, from MultiConcept Fund Management S.A., Luxembourg, the CH Legal Representative, Credit Suisse Funds AG, the appointed distributors or online at www.greenash-partners.com and www.credit-suisse.com/ Multiconcept.

