Green Ash Onyx I H Fund (GBP, USD) June 2023 Monthly Factsheet

INVESTMENT OBJECTIVE

The Green Ash Onyx Fund is an open-end fund incorporated in Luxembourg. The Fund's objective is to achieve positive long-term returns over a wide variety of market conditions. The Fund's investment philosophy takes a macroeconomic approach which aims to identify the most attractive investment opportunities across global liquid capital markets. The Fund seeks to achieve these investment objectives by investing in a wide range of asset classes including equities, fixed income, derivatives, commodities and alternative asset classes.

KEY INFORMATION

SUMMARY

| Fund Name | Green Ash Onyx Fund I H (GBP, USD) |
|----------------------|------------------------------------|
| NAV per share | 91.70 (GBP), 93.26 (USD) |
| Total Fund Assets | EUR242.43M |
| Base Currency | EUR |
| Available Currencies | GBP, USD |
| Share Class | 1 |
| Security code ISIN | LU2211857060, LU2211856849 |
| Management Fee | 0.8% |
| Bloomberg Ticker | WOGAIIH LX, WOGAOIH LX |
| Investment Manager | Green Ash Partners LLP |
| Fund Management | MultiConcept Fund Management |
| Company | S.A. |
| Custodian | Credit Suisse (Luxembourg) S.A. |
| Legal Structure | SICAV under Luxembourg Law, UCITS |
| Date Activated | 19/11/2021 |
| Domicile | Luxembourg |
| | |

• The Green Ash Onyx I H GBP share class advanced by +1.89% in June (+1.99% for the I H USD share class)

- Central Banks further tightened financial conditions increasing short term rates to multi-year highs as they remain vigilant of sticky inflation, and the hard economic data certainly remains somewhat mixed
- The fund's equity exposure was slightly increased to c.52% during the month, opportunistically increasing exposure to Technology stocks
- Going forward we are aware of the transition from peak rates to heightened risks of economic slowdown, and we maintain a defensive and balanced stance.

GREEN ASH ONYX FUND I H (GBP, USD) PERFORMANCE



GREEN ASH ONYX FUND I H GBP – MONTHLY PERFORMANCE

| | January | February | March | April | May | June | July | August | September | October | November | December | Year |
|---|---------|----------|--------|--------|--------|--------|--------|--------|-----------|---------|----------|----------|---------|
| 2021 | | | | | | | | | | | -1.91% | 1.70% | -0.24% |
| 2022 | -2.88% | -0.33% | +1.35% | -3.33% | +0.52% | -6.70% | +3.67% | -2.75% | -5.49% | +2.14% | +3.66% | -2.35% | -12.37% |
| 2023 | +3.64% | -1.14% | +0.97% | +0.32% | -0.80% | +1.89% | | | | | | | +4.90% |
| GREEN ASH ONYX FUND I H USD – MONTHLY PERFORMANCE | | | | | | | | | | | | | |

| | January | February | March | April | May | June | July | August | September | October | November | December | Year |
|------|---------|----------|--------|--------|--------|--------|--------|--------|-----------|---------|----------|----------|---------|
| 2021 | | | | | | | | | | | -2.06% | 1.82% | -0.28% |
| 2022 | -2.85% | -0.33% | +1.41% | -3.30% | +0.58% | -6.57% | +3.79% | -2.63% | -5.26% | +2.23% | +3.89% | -2.18% | -11.24% |
| 2023 | +3.73% | -1.06% | +1.01% | +0.39% | -0.74% | +1.99% | | | | | | | +5.37% |

| Asset Class | Fund Long Exposure | Total Exposure with Derivatives (*) | |
|------------------------------|--------------------|--|--|
| CASH & CASH EQUIVALENT | 5.8% | 5.8% | |
| EQUITY | 52.2% | 53.0% | |
| Equity Beta Adjusted | | 51.4% | |
| Cyclicals/Defensives | | 37.9%/15.1% | |
| FIXED INCOME | 42.0% | 42.0% | |
| COMMODITIES | 0% | 0% | |
| (*) This excludes FX hedging | | | |
| | 1 year | 3 years | |
| VOLATILITY | 7.3% | 7.7% | |
| SHARPE RATIO B2 class | - | - | |

| Top 5 Equity Positions | Fund Exposure | | | |
|--|---------------|--|--|--|
| MICROSOFT CORP | 1.7% | | | |
| ALPHABET INC-CL C | 1.6% | | | |
| LVMH MOET HENNESSY LOUIS VUITTON SE | 1.5% | | | |
| ADOBE INC | 1.3% | | | |
| APPLE INC | 1.2% | | | |
| # of equity positions currently in portfolio | 63 | | | |
| Equity Geographical Exposure | Fund Exposure | | | |
| EUROPEAN EQUITY | 27.9% | | | |
| US EQUITY | 25.1% | | | |
| EMERGING MARKETS EQUITY | 0.0% | | | |



Private and Confidential - This material is provided for information purposes only and is only intended for persons who would be categorised as professional clients or eligible counterparties. 11 Albemarle Street, London W1S 4HH Tel: 020 3170 7420 Fax: 020 3170 7426. E-mail: info@greenash-partners.com Web: www.greenash-partners.com

Green Ash Onyx I H Fund (GBP, USD) June 2023 Monthly Factsheet

FUND UPDATE AND OUTLOOK

across developed economies. Most central banks, with the exception of the Fed and the BOJ, continued to increase their policy rates. Specifically for the US, the hawkish pause by the Fed after 10 consecutive rate increases seemed designed to maximize policy flexibility, on one hand tightening financial conditions and on the other allowing flexibility if macroeconomic indicators were to deteriorate. US macro releases in June, although improving from muted expectations, were often ambiguous and inconclusive (e.g. the strong farm payroll vs lower wage growth), while core inflation continued to decline. On the other hand, Europe demonstrated more challenging characteristics with weakening economies creating a less favourable backdrop to fight persistently high levels of inflation, and diverging opinions emerging within the ECB Governing Council as to what approach to take. In the UK, core inflation continues to rise, triggering a more resolute response from the BOE. Elsewhere, China continued to deliver a disappointing macro backdrop, and offered little in terms of policy initiatives to support the economy.

Most market-based measures of expectations on policy rates therefore moved higher, particularly in UK. In the US, 1 year yields touched levels not seen since late 2000, and real rates on the short end of the curve (defined here as nominals – breakevens in 1-2 years) reached new medium-term highs. In the UK, bond yields went past the levels reached during the mini-budget crisis of Q322. Overall, yield curves continued to invert further with e.g. the US 5y-2y making new all-time lows.

Perhaps somewhat counter intuitively, risk assets were strong in the month. Credit spreads tightened and equity markets advanced, with the Stoxx600 moving higher by 2.2% and the S&P500 by 6.5%, all while favouring cyclical stocks over defensives (e.g. the S&P 500 Transportation Index was up by +10.9%). The associated implied volatility indices also declined to levels not seen since the COVID crisis began. In Asia the Nikkei advanced by more than 7% taking the index to levels last touched in 1990, supported by the weakening JPY. In EM the Shanghai composite underperformed, while Indian equities (i.e. the Sensex) broke to new all-time highs.

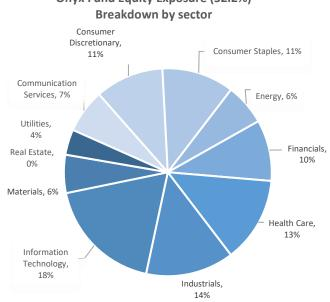
Against this backdrop the Onyx B I H GBP share class advanced by +1.89% in May (+1.99% for the I USD share class).

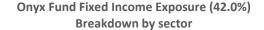
In equities our selection in Technology stocks clearly outperformed particularly due to the strong contribution from our Adobe position (which increased its guidance and offered visibility on their monetizable AI opportunities), as well as the positions in Nvidia and Apple. In addition, there was strong performance in our Luxury sector holdings of LVMH and Ferrari. This was slightly offset by disappointing performance in our Health Care names, which represented the core portion of the monthly negative attributors to performance. In fixed income, the AT1 selection performed well contributing positively to performance while the exposure to longer dated government bonds – due to the movement in rates – was more of a headwind.

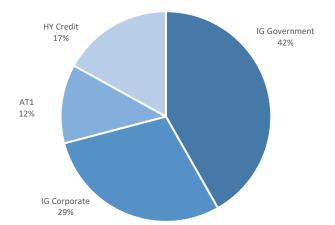
Equity exposure has been marginally increased to approximately 52%, while maintaining a defensive tilt and balanced characteristics (the beta of the book remains below 1). Opportunistically we have

June was characterised by the prudent tone adopted by central banks increased exposure to the Technology and Consumer Discretionary sectors via both the use of cash securities and options, whilst we reduced exposure to Health Care.

> Going forward we acknowledge the headwinds affecting the global economy and asset valuations, as well as the high degree of uncertainty as we transition from peak rates to economic slowdown whilst inflation declines in major economies. We keep a cautious and balanced stance, ensuring a more defensive positioning whilst maintaining a reasonable equity market exposure, weighted towards Europe and US. We have balanced this with some defensive long duration positions in fixed income, whilst also continuing to extract value from high yielding credits. We are closely watching developments on macroeconomic lead indicators on growth expectations, inflation, and interest rates and continue to monitor the geo-political developments with China and Russia, which could provide guidance for future asset allocation changes.









Onyx Fund Equity Exposure (52.2%)

Green Ash Onyx I H Fund (GBP, USD) June 2023 Monthly Factsheet

LEGAL DISCLOSURE

FOR EU INVESTORS

The information contained in this document is issued by Green Ash Partners LLP (hereinafter "Green Ash"), at 11 Albemarle Street, Mayfair, London, W1S 4HH who is authorised and regulated by the Financial Conduct Authority: Firm Reference Number (FRN) – 500315. This disclaimer is not intended to exclude or restrict any liability under the rules of the Financial Conduct Authority ("the FCA Rules") or FSMA.

This presentation reflects the opinion of Green Ash as of the date of issue. This document is not intended for distribution, publication, or use in any jurisdiction where such distribution, publication, or use would be unlawful, nor is it directed to any person or entity to which it would be unlawful to direct such a document. This presentation is for information purposes only and does not constitute an offer or a recommendation to purchase or sell any security. It does not constitute investment research or a research recommendation and is not intended for distribution to the public or a large number of persons. The opinions herein do not take into account individual clients' circumstances, objectives, or needs. Before entering into any transaction, each client is urged to consider the suitability of the transaction to his particular circumstances and to independently review, with professional advisors as necessary, the specific risks incurred, in particular at the financial, regulatory, and tax levels.

All examples of financial strategies/investments set out in this document are for illustrative purposes only and do not represent future performance. The information and analysis contained herein have been based on sources believed to be reliable. However, Green Ash does not guarantee their timeliness, accuracy, or completeness, nor does it accept any liability for any loss or damage resulting from their use. All information and opinions as well as the prices indicated are subject to change without notice. Past performance is no guarantee of current or future returns and you may consequently get back less than he invested. From time to time the partners of Green Ash Partners LLP may enter into personal transactions in the securities and strategies discussed in this presentation. The firm has a personal account dealing policy that manages such conflicts and ensures the fair treatment of its clients.

This document may not be reproduced (in whole or in part), transmitted, modified, or used for any public or commercial purpose without the prior written permission of Green Ash.

FOR SWISS INVESTORS

This document is issued by Green Ash Partners LLP. This document is exclusively intended for qualified investors within the meaning of article 10 paragraph 3, 3bis, 3ter and 4 of the Swiss Collective Investment Schemes Act ("CISA"). The information and data presented in this document are not to be considered as an offer or solicitation to buy, sell or subscribe to any securities or financial instruments. Information, opinions and estimates expressed in this document reflect a judgment at its original date of publication and are subject to change without notice. Green Ash Partners LLP has not taken any steps to ensure that the securities referred to in this document are suitable for any particular investor and this document is not to be relied upon in substitution for the exercise of independent judgment. Tax treatment depends on the individual circumstances of each investor and may be subject to change in the future. You should obtain specific professional advice before making any investment decision. The value and income of any of the securities or financial instruments mentioned in this document can fall as well as rise and, as a consequence, investors may receive back less than originally invested. Risk factors are not intended to be reproduced in full in this document. Past performance is no guarantee nor a reliable indicator of future results. This material is not intended to be a substitute to the full, legal documentation and to any information which investors must obtain from their financial intermediaries acting in relation to their investment in the funds mentioned in this document. Please note that none of the management company, the registrar and transfer agent, the central administration or the custodian of the relevant fund has independently verified any information contained herein and no party makes any representation or warranty as to the accuracy, completeness, or reliability of such information. Further information about Woodman SICAV - Green Ash Global High Yield Fund, its prospectus, its KIIDs and its latest annual and semi-annual report may be obtained free of charge, in English language, from MultiConcept Fund Management S.A., Luxembourg, the CH Legal Representative, Credit Suisse Funds AG, the appointed distributors or online at www.greenash-partners.com and www.creditsuisse.com/ Multiconcept.

